Willoughby Stainless Fountains



CWBF-3WM Series Outdoor Wall Mounted Bottle Filler w/Drinking Fountain

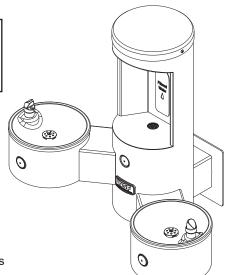
To specify fixture and options, use the Model Number and Options page.

Example: To specify a CWBF-3WM outdoor bottle filler with drinking fountain with recessed pushbutton, and 316 stainless steel body/cap/flange in Blue color

Use the following Willoughby Model Number: CWBF-3WM-RPB-316-3-BL

Standard Features

- * Simple, vandal-resistant pushbutton or optional infrared operation
- * Quick, 1-gallon-per-minute fill rate
- * One-piece fully-welded construction
- * Standard heavy duty type 304 stainless steel 10" Sched. 10 main column and 7 Ga. flange
- * Optional marine-grade type 316 stainless steel body for installations near salt water
- * Solid stainless steel vandal resistant anti-rotation filler spout
- * Solid stainless steel anti-rotation drinking fountain bubbler
- * High polished stainless steel bowl
- * Replaceable in-line charcoal filter on inlet water supply
- * Promotes use of environmentally friendly refillable bottles, reducing use of disposable bottles
- * Compliant to ADA reach height guidelines
- * Powder coat finish (color options on page 2)



Recommended Specifications


Wall mounted outdoor bottle filler shall be Willoughby Model No. CWBF-3WM ____ (see Model Number and Options guide for actuator selection).

Model CWBF-3WM outdoor bottle filler shall be a single-level, vandal resistant drinking fountain with 304 stainless steel 10" Sched. 10 main column and 7 Ga. flange.

Filler spout shall be activated by a recessed mounted solid stainless steel pushbutton assembly which controls a lead-free, self-closing valve (optional hardwire- or battery operated- infrared activation available). Pushbutton operation shall require less than 5 lbs. of force.

Model CWBF-3WM bottle filler shall be lead-free and in compliance with ANSI/NSF 61, Section 9 requirements.

Optional 316 stainless steel body (main column, flange, and cap) are available for applications in which the unit's exterior may come into contact with salt water.



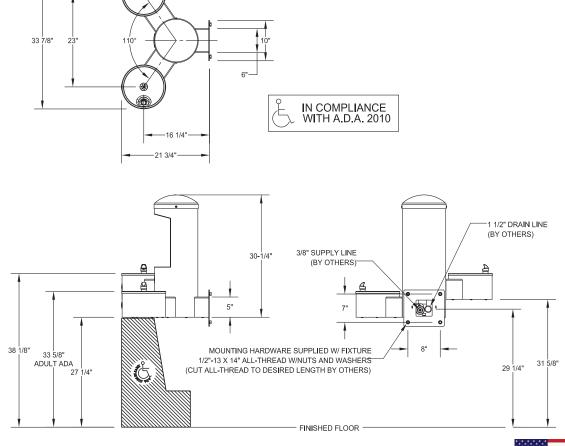
MADE IN THE U.S.A.

MODEL NUMBER AND OPTIONS:

1.) Outdoor Bottle Filler Type:		4.) Colors (select one):	
☐ CWBF-3W	M 1 Outdoor Bottle Filler, and 2 Drinking Fountian	☐ SL	Silver
	Bowls	🔲 G	Green
		☐ R	Red
2.) Bottle Fill	er Actuator Options (select one):	□ BL	Blue
■ RPB	Recessed Push Button		Orange
□ во	Battery Operated Infrared Sensor	□ ∨	Violet
		☐ Y	Yellow
3.) Options:		BR	Brown
316-3	316 Stainless Steel Body, Triple	BK	Black
■ SOV	Shut Off Valve	■ BE	Beige
☐ SCV	Seasonal Bowl Cover (2)	□ W	White
		YG	Yellow Green
		LBL	Light Blue
		☐ GT	Graphite (Textured)
		☐ MTW	Matte White

Approved For Manufacturing By:		Date:	Company:
Wall Thickness:	Wall Type:		





visit our website at www.willoughbystainlessfountains.com

5105 West 78th Street ● Indianapolis, IN. 46268 (317) 875-0830 ● Fax: (317) 875-0837 ● (800) 428-4065

